

FIT™ SERIES DISPLAY MOUNTS

Meet the next generation of high value display mounts

All updated Fit wall mounts include these enhanced features:

- Low-profile depth facilitates ADA compliance for typical AV design requirements
- Easy to reach leveling screw for post-installation adjustments 0.75" (19 mm)
- Open wall plate for flexible positioning around power and data wall boxes
- · Enhanced rigid wall plate and additional mounting slots for improved installation experience
- Tool-free GlideLock secures display to wall plate, allows perfect positioning of screen
- · Kickstand and magnetic quick-store release pull cords allow easy access to cable connections
- Theft deterrent security options (not included)
- UL and TUV safety standards compliant

Fit™ Fixed Wall Mount

Part #	Description	Max. Mounting Pattern	Typical Screen Sizes	Weight Capacity	Certifica- tions
RMF3	Medium Fit™ Fixed Display Wall Mount	550 x 450mm	32 - 65"	125 lbs (56.7 kg)	UL and TUV
RLF3	Large Fit™ Fixed Display Wall Mount	960 x 450mm	43 - 86"	200 lbs (90.7 kg)	UL and TUV
RXF3	Extra-Large Fit™ Fixed Display Wall Mount	960 x 650mm	49 - 98"	250 lbs (113 kg)	UL and TUV



Fit™ Tilt Wall Mount

Display can be tilted up to 12° to set the optimal viewing angle

Part #	Description	Max. Mounting Pattern	Typical Screen Sizes	Weight Capacity	Certifica- tions
RMT3	Medium Fit™ Tilt Display Wall Mount	508 x 450mm	32 - 65"	125 lbs (56.7 kg)	UL and TUV
RLT3	Large Fit™ Tilt Display Wall Mount	915 x 450mm	43 - 86"	200 lbs (90.7 kg)	UL and TUV
RXT3	Extra-Large Fit™ Tilt Display Wall Mount	915 x 650mm	49 - 98"	250 lbs (113 kg)	UL and TUV



Fit™ Extending Tilt Wall Mount

- Minimum 2.67" (68 mm) depth up to 6" (152 mm) when fully extended away from the wall
- 10° forward and back tilt

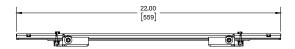
Part #	Description	Max. Mounting Pattern	Tilt	Maximum Extension	Typical Screen Sizes	Weight Capacity	Certifications
RLXT3	Large Fit™ Extending Tilt Display Wall Mount	100 x 100 - 863 x 450mm	+10°/-10°	6" (152 mm) from wall	43 - 85"	150 lbs (68 kg)	UL and TUV

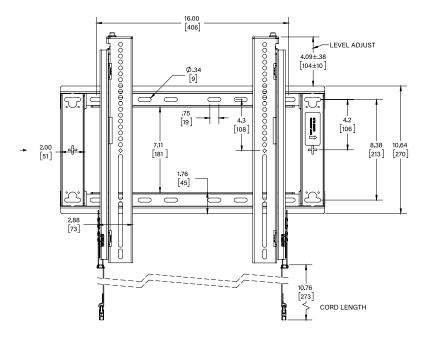




RMF3

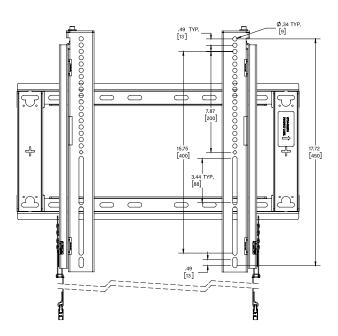
MEDIUM FIT™ FIXED WALL MOUNT







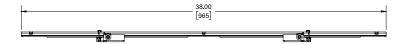


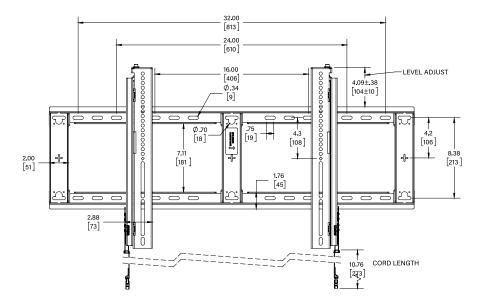




RLF3

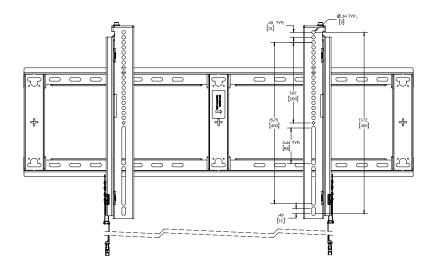
LARGE FIT™ FIXED WALL MOUNT







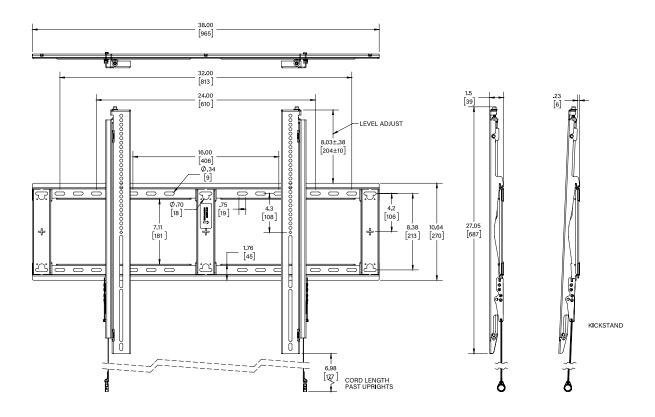


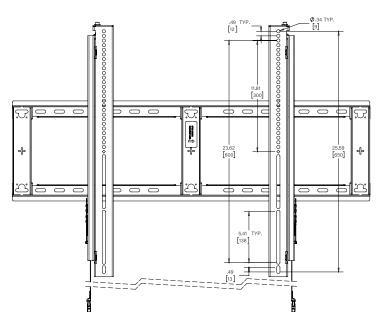




RXF3

EXTRA-LARGE FIXED WALL MOUNT

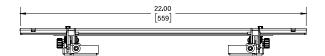


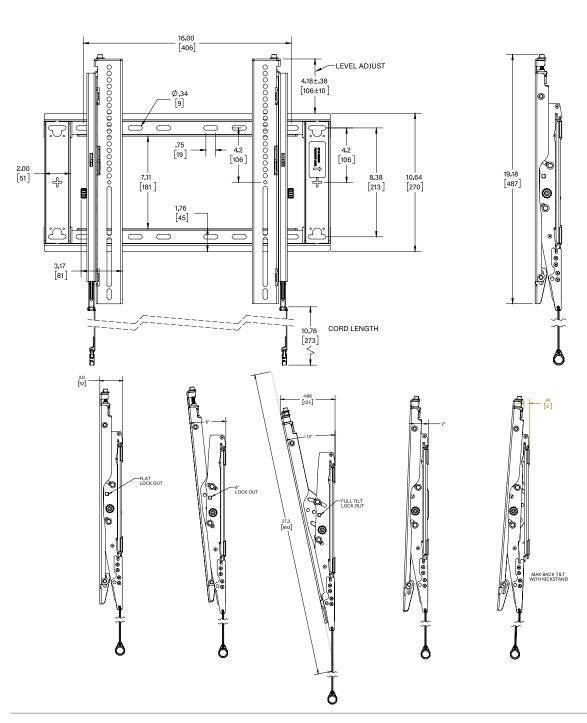




RMT3

MEDIUM FIT™TILT WALL MOUNT

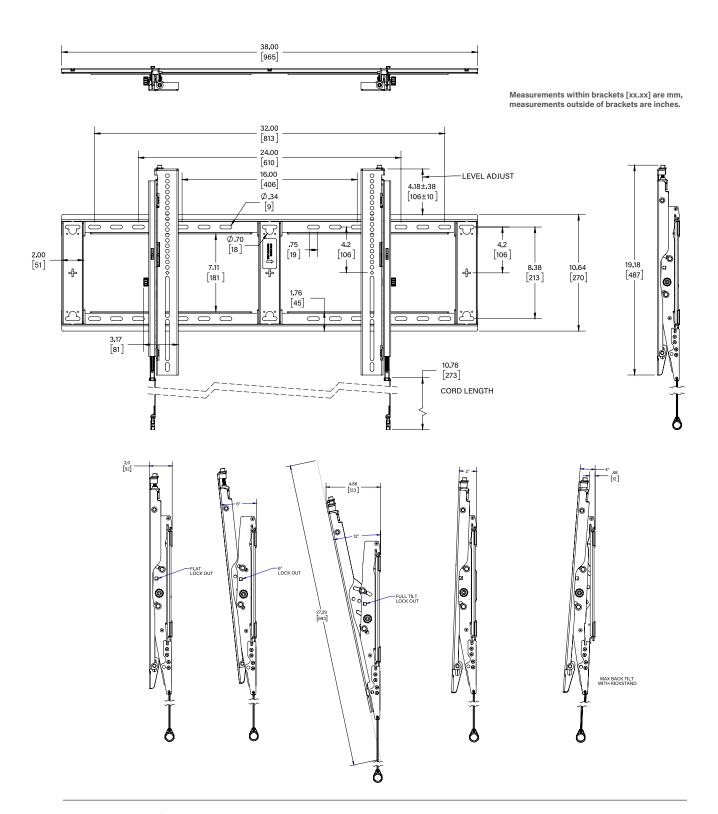






RLT3

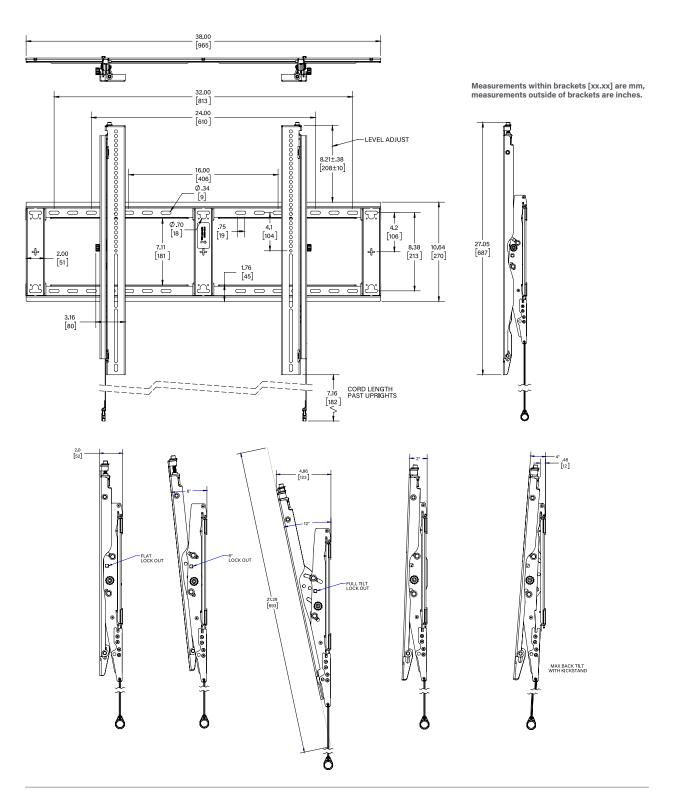
LARGE FIT™ TILT WALL MOUNT





RXT3

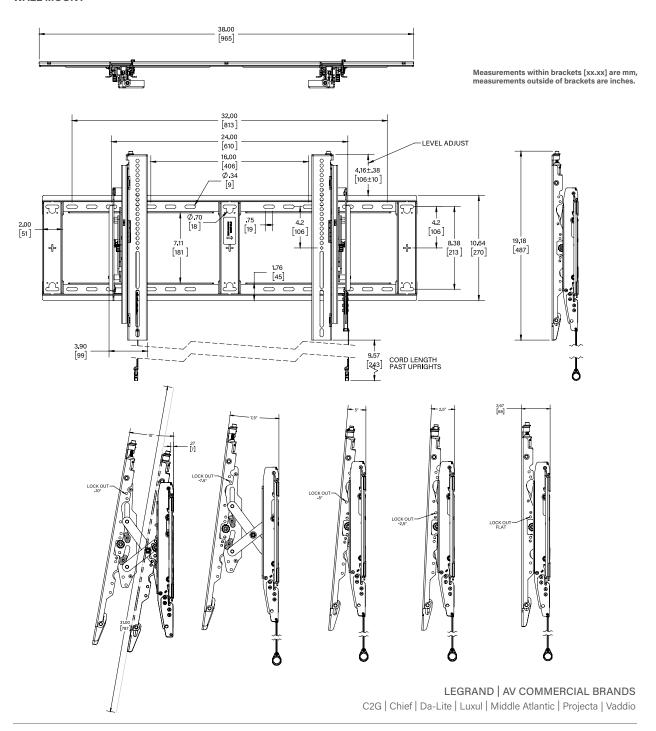
EXTRA-LARGE FIT™TILT WALL MOUNT





RLXT3

EXTRA-LARGE FIT™TILT WALL MOUNT



INSTALLER INSPIRED | legrandav.com

USA 866.977.3901 av.chief.support@legrand.com CANADA 877.345.4329 av.chief.canada@legrand.com EMEA +31 495 580 840 av.emea.sales@legrand.com APAC +852 2145 4099 av.asia.sales@legrand.com